Liquid and Plastic Limits Evaluation of Mixed Soil Matrices

Abdoullah Namdar & Azam Khodashenas Pelko Mysore University, Mysore, India, **email**: **ab_namdar@yahoo.com**

Abstract – To improvement of soil characteristics for maintaining its allowable load sustainability, deformation and stability understanding of soils nature in creation of model by mixing soil technique is first requirement at design of soil foundation. In this investigation 31 mixed soil model were developed, and effect of liquid limit and plastic limit in controlling soil bearing capacity under loose and compacted condition evaluated, and to achieve soil behavior SEM and XRD results of any of soils have been used, the result revealed soil plasticity has direct correlation with soil bearing capacity, stability and deformation, and these characteristics could be controlled if percentage of mixed soil accurate is selected or soil mineralogy and morphology controlled.

Keyword: Soil Characteristics, Soil Deformation, Soil Improvement

1. Introduction

The liquid limit of a soil is the moisture content, expressed as a percentage of the mass of the oven-dried soil, at the boundary between the liquid and plastic states. The moisture content at this boundary is arbitrarily defined as the liquid limit and is the moisture content at a consistency as determined by means of the standard liquid limit apparatus [1]. It is too important in civil engineering awareness of soil science for seismic mitigation of structure placed on soil foundation consists of soft soil.

The composition of any soil is an important factor which influences many soil properties, such as shear strength, liquid limit (Ll), plastic limit (Pl) etc [2]. There have been more than one hundred sets of direct shear tests conducted on soils composed of four reference clay minerals and various combinations of them in Columbia University Clay Mineral Standards Project [3]. Researches in unsaturated soil mechanics considerably developed in the past decades, through the simultaneous development of experimental investigations and theoretical analyses [4]. Several authors have also studied strip foundations but reinforced with different materials such as steel bars [5-7], steel grids [8-9], geo-textile [10] and geo-grids [11-12], and also they studied the behavior of circular footing on confined sand [13]. Study of bearing capacity of footing without reinforcement under eccentric inclined loads by many researchers has been carried out [14-18]. In this paper behavior of 31 soils mixed models, consists of sand, gravels and soils Investigated to identify correlation between liquid and plastic limit and soil behavior in the soil mixing method.

2. Methodology and Experiments

The experiments are conducted in S. J. College of Engineering, Mysore to evaluate mixed soil characteristics. In the present experiments, several models have been developed to improve red soil (plastic soil) by mixing with sand, gravels and non-plastic soils. In this investigation liquid limit, plastic limit, standard compaction test, XRD, SEM and direct shear test have been employed to characterize accurate behavior of models in the laboratory. Calculation of safe bearing capacity of any mixed soils are done using the Terzaghi calculation method, and cohesive (C), angle of friction(Φ), moisture and unit weight of the mixed soils are considered. Materials have been used for creation of model illustrated in the table 1. All models have

1

assumed depth of 1.5 m and widths 2.5 m * 2.5 m for square footing in calculation of safe bearing capacity. Table 1 indicated mixed soil models of all soil types, the real soil characteristics were considered to assess soil foundation improvement by performing laboratory tests thorough the interpreting of the test results, this should be required for any earthwork design. Formulas for calculation of safe bearing capacity, suggested by Terzaghi, are the following:

- 1) $q_f = 1.3C N_c + \gamma DN_q + 0.4 \gamma BN_{\gamma}$
- 2) $q_{nf} = q_f q_{nf} = q_f \gamma D$
- 3) $q_s = (qnf/F) + \gamma D$

Also N_q , N_c and N_γ are the general bearing capacity factors and depending upon 1) Depth of footing, 2) Shape of footing, 3) Φ , have been used from suggestion by the Terzaghi [19]. The liquid limit and plastic limit of 31 mixed soils models contrasted with the bearing capacity, cohesiveness, and angle of friction, optimum moisture content and unit weight.

Sl. No	% of Red Soil	% of Sand	% of Gravel 4.75 mm	% of Gravel 2 mm	% of Black Soil	% of Gray Soil	% of Dark Brown ⁹ Soil	6 of Yellow ⁶ Soil	% of Light Brown Soil
1	100	0	<u>4.73 mm</u>	0	0	0	0	0	0
2	55	45	0	0	0	0	0	0	0
3	55 55	43 0	0 45	0	0	0	0	0	0
3 4	55 55	0	43	0 45	0	0	0	0	0
4 5	55 55	15	0 15	43	0	0	0	0	0
6	55	0	0	0	0 45	0	0	0	0
7	55	0	0	0	43	45	0	0	0
8	55	0	0	0	0	43	45	0	0
o 9	55 55	0	0	0	0	0	43 0	0 45	0
9 10	90	0	0	0	2	2	2	43	2
10	90 80	0	0	0	2 4	2 4	4	4	4
11	80 70	0	0	0	6	4	4	4	4 6
12	70 60	0	0	0	8	8	8	8	8
13	50	0	0	0	10	10	10	10	10
14	50 70	0	0	0	10	10	10	0	0
16	70 70	0	0	0	10	10	10 0	10	0
10	70 70	0	0	0	10	10	0	0	10
18	70 70	0	0	0	10	0	10	10	0
19	70 70	0	0	0	10	0	10	0	10
20	70 70	0	0	0	10	0	0	10	10
20	70 70	0	0	0	15	15	0	0	0
21	70	0	0	0	15	0	15	0	0
23	70 70	0	0	0	0	0	0	15	15
24	70	0	0	0	15	0	0	15	0
25	70	0	0	ů 0	15	ů 0	0	0	15
26	70	0	0	0	0	15	15	0	0
20 27	70	0	0	0	0	15	0	15	0
28	70	0	0	ů 0	0	15	0	0	15
29	70	0	0 0	ů 0	Ő	0	15	15	0
30	70	0 0	0 0	ů	Ő	ů	15	0	15
31	55	0	ů 0	ů 0	Ő	ů 0	0	0	45

Table 1 Mixed soil models [19]

3. Results and Discussion

The results of liquid limit (Ll) and plastic limit (Pl) of 31 mixed soil types were evaluated. The red soil, mixed soil type 3 (consists of 55% of red soil and 45% of gravel 4.75 mm) and mixed soil type 4 (consists of 55% of red soil and 45% of gravel 2 mm) have exhibited high plasticity and mixed soil type 6 (consists of 55% red and 45% of black soils), mixed soil type 7 (consists of 55% red and 45% of gray soils) and mixed soil type 9 (consists of 55% red and 45% of yellow soils) exhibited low plasticity (table 2). Only the red soil has considerable amount of clay minerals, it shown in its mineralogy, where as the remaining other soils have meager concentrations. The red soil has exhibited relatively high plasticity where as the remaining soils exhibited very low plasticity. From figures 1-3 and table 3-4 as per soils morphology, mineralogy and laboratory experiments observed in maximum level of liquid limit and plastic limit, highest level of bearing capacity appeared but this phenomena is not occur for minimum of bearing capacity, the bearing capacity has non linear correlation with liquid limit and plastic limit. A soil characteristic is controlled liquid limit and plastic limit, saturated soil is changed all its properties and could not be easy predict exactly soil future behavior without scientific investigation. Percentage of red plastic soil in the model played main role in the level of liquid limit and plastic limit. Employee of non plastic in creation of model reduces liquid limit and plastic limit. The factors like angle of friction, unit weight and moisture content along with cohesiveness affected on the bearing capacity and liquid limit and plastic limit simultaneously, but it is not constant for all.

$\begin{array}{ c c c c c c c c c c c c c c c c c c c$		I able a	2 iiquiu aii	u plastic m		inixeu son	mouers		
$\begin{array}{c ccccccccccccccccccccccccccccccccccc$	Liquid	Plastic	Liquid	Plastic	Liquid	Plastic	Liquid	Plastic	
Model 1 Model 2 Model 3 Model 4 32.37 17.785 20.4 11.2 32.37 17.785 32.37 17.785 Model 5 Model 6 Model 7 Model 8 23.34 12.82 Model 9 Model 10 Model 11 Model 12 25.06 13.77 Model 13 Model 14 Model 15 Model 16 23.34 12.82 Model 13 Model 14 Model 15 Model 16 25.06 13.77 Model 13 Model 14 Model 15 Model 16 24.53 13.47 Model 17 Model 18 Model 19 Model 20 25.39 13.95 26.02 14.299 26.99 14.83 25.4 13.96 Model 21 Model 22 Model 23 Model 24 24.76 13.61 Model 25 Model 26 Model 27 Model 28 25.36 13.94 Model 29 Model 30 Model 31 14.74 24.09 13.24 25.36 13.94	limit	limit	limit	limit	limit	limit	limit	limit	
$\begin{array}{cccccccccccccccccccccccccccccccccccc$	(%)	(%)	(%)	(%)	(%)	(%)	(%)	(%)	
Model 5Model 6Model 7Model 829.7416.3416.949.315.098.2923.3412.82Model 9Model 10Model 11Model 1215.148.3129.516.20927.114.8925.0613.77Model 13Model 14Model 15Model 1623.312.821.7811.9726.0114.2324.5313.47Model 17Model 18Model 19Model 2025.413.9625.3913.9526.0214.29926.9914.8325.413.96Model 21Model 22Model 23Model 2424.7613.61Model 25Model 26Model 27Model 2826.0714.3226.8314.7424.0913.2425.3613.94Model 29Model 30Model 3114.7413.5914.7413.2413.9413.94	Moo	del 1	Moo	Model 2		Model 3			
29.74 16.34 16.94 9.3 15.09 8.29 23.34 12.82 Model 9 Model 10 Model 11 Model 12 25.06 13.77 Model 13 29.5 16.209 27.1 14.89 25.06 13.77 Model 13 Model 14 Model 15 Model 16 24.53 13.47 Model 17 Model 18 Model 19 Model 20 25.4 13.96 25.39 13.95 26.02 14.299 26.99 14.83 25.4 13.96 Model 21 Model 22 Model 23 Model 24 24.76 13.61 Model 25 Model 26 Model 27 Model 28 25.36 13.94 Model 29 Model 30 Model 31 14.74 14.99 13.24 13.94	32.37	17.785	20.4	11.2	32.37	17.785	32.37	17.785	
29.74 16.34 16.94 9.3 15.09 8.29 23.34 12.82 Model 9 Model 10 Model 11 Model 12 25.06 13.77 Model 13 29.5 16.209 27.1 14.89 25.06 13.77 Model 13 Model 14 Model 15 Model 16 24.53 13.47 Model 17 Model 18 Model 19 Model 20 25.4 13.96 25.39 13.95 26.02 14.299 26.99 14.83 25.4 13.96 Model 21 Model 22 Model 23 Model 24 24.76 13.61 Model 25 Model 26 Model 27 Model 28 25.36 13.94 Model 29 Model 30 Model 31 14.74 14.99 13.24 13.94									
Model 9Model 10Model 11Model 1215.148.3129.516.20927.114.8925.0613.77Model 13Model 14Model 15Model 15Model 1623.312.821.7811.9726.0114.2324.5313.47Model 17Model 18Model 19Model 2025.3913.9526.0214.29926.9914.8325.413.96Model 21Model 22Model 23Model 2424.7413.5927.114.8925.3913.9524.7613.61Model 25Model 26Model 27Model 2825.3613.94Model 29Model 30Model 3114.2414.2414.24	Moo	del 5	Moo	Model 6		Model 7		Model 8	
15.14 8.31 29.5 16.209 27.1 14.89 25.06 13.77 Model 13 23.3 Model 14 12.8 Model 14 21.78 Model 15 26.01 Model 15 26.01 Model 16 24.53 Model 16 24.53 Model 17 25.39 Model 18 26.02 Model 19 26.99 Model 20 25.39 Model 20 25.4 Model 20 25.4 Model 21 24.74 Model 22 27.1 Model 23 25.39 Model 24 25.39 Model 24 25.39 Model 25 26.07 Model 26 26.83 Model 27 24.76 Model 28 25.36 Model 28 25.36 Model 29 Model 30Model 31Model 31	29.74	16.34	16.94	9.3	15.09	8.29	23.34	12.82	
15.14 8.31 29.5 16.209 27.1 14.89 25.06 13.77 Model 13 23.3 Model 14 12.8 Model 14 21.78 Model 15 26.01 Model 15 26.01 Model 16 24.53 Model 16 24.53 Model 17 25.39 Model 18 26.02 Model 19 26.99 Model 20 25.39 Model 20 25.4 Model 20 25.4 Model 21 24.74 Model 22 27.1 Model 23 25.39 Model 24 25.39 Model 24 25.39 Model 25 26.07 Model 26 26.83 Model 27 24.76 Model 28 25.36 Model 28 25.36 Model 29 Model 30Model 31Model 31									
Model 13 Model 14 Model 15 Model 16 23.3 12.8 21.78 11.97 26.01 14.23 24.53 13.47 Model 17 Model 18 Model 19 Model 20 25.39 13.95 26.02 14.299 26.99 14.83 25.4 13.96 Model 21 Model 22 Model 23 Model 24 24.76 13.61 Model 25 Model 26 Model 27 Model 28 26.07 14.32 26.83 14.74 24.09 13.24 25.36 13.94 Model 29 Model 30 Model 31 Model 31			Model 10			Model 11			
23.3 12.8 21.78 11.97 26.01 14.23 24.53 13.47 Model 17 Model 18 Model 19 Model 20 25.39 13.95 26.02 14.299 26.99 14.83 25.4 13.96 Model 21 Model 22 Model 23 Model 24 24.76 13.61 24.74 13.59 27.1 14.89 25.39 13.95 24.76 13.61 Model 25 Model 26 Model 27 Model 28 25.36 13.94 Model 29 Model 30 Model 31 14.74 13.24 25.36 13.94	15.14	8.31	29.5	16.209	27.1	14.89	25.06	13.77	
23.3 12.8 21.78 11.97 26.01 14.23 24.53 13.47 Model 17 Model 18 Model 19 Model 20 25.39 13.95 26.02 14.299 26.99 14.83 25.4 13.96 Model 21 Model 22 Model 23 Model 24 24.76 13.61 24.74 13.59 27.1 14.89 25.39 13.95 24.76 13.61 Model 25 Model 26 Model 27 Model 28 25.36 13.94 Model 29 Model 30 Model 31 14.74 13.24 25.36 13.94	Mad	al 12	Mad	M - J - 1 1 4		N 1117		Madal 16	
Model 17Model 18Model 19Model 2025.3913.9526.0214.29926.9914.8325.413.96Model 21Model 22Model 23Model 2424.7413.5927.114.8925.3913.9524.7613.61Model 25Model 26Model 27Model 2826.0714.3226.8314.7424.0913.2425.3613.94Model 29Model 30Model 31Model 311									
25.39 13.95 26.02 14.299 26.99 14.83 25.4 13.96 Model 21 Model 22 Model 23 Model 24 24.74 13.59 27.1 14.89 25.39 13.95 24.76 13.61 Model 25 Model 26 Model 27 Model 28 25.36 13.94 Model 29 Model 30 Model 31 13.94	23.3	12.8	21.78	11.97	26.01	14.23	24.53	13.47	
25.39 13.95 26.02 14.299 26.99 14.83 25.4 13.96 Model 21 Model 22 Model 23 Model 24 24.74 13.59 27.1 14.89 25.39 13.95 24.76 13.61 Model 25 Model 26 Model 27 Model 28 25.36 13.94 Model 29 Model 30 Model 31 13.94	Mod	Model 17		Model 18		Model 19		Model 20	
24.74 13.59 27.1 14.89 25.39 13.95 24.76 13.61 Model 25 Model 26 Model 27 Model 28 26.07 14.32 26.83 14.74 24.09 13.24 25.36 13.94 Model 29 Model 30 Model 31									
24.74 13.59 27.1 14.89 25.39 13.95 24.76 13.61 Model 25 Model 26 Model 27 Model 28 26.07 14.32 26.83 14.74 24.09 13.24 25.36 13.94 Model 29 Model 30 Model 31									
Model 25 Model 26 Model 27 Model 28 26.07 14.32 26.83 14.74 24.09 13.24 25.36 13.94 Model 29 Model 30 Model 31	Model 21		Model 22		Model 23		Model 24		
26.07 14.32 26.83 14.74 24.09 13.24 25.36 13.94 Model 29 Model 30 Model 31	24.74	13.59	27.1	14.89	25.39	13.95	24.76	13.61	
26.07 14.32 26.83 14.74 24.09 13.24 25.36 13.94 Model 29 Model 30 Model 31	Mod	el 25	Mod	el 26	Mod	el 27	Mod	el 28	
Model 29 Model 30 Model 31									
	26.07	14.32	20.83	14./4	24.09	13.24	25.30	13.94	
26.32 14.46 27.84 15.3 19.14 10.51	Mod	Model 29		Model 30		Model 31			
	26.32	14.46	27.84	15.3	19.14	10.51			

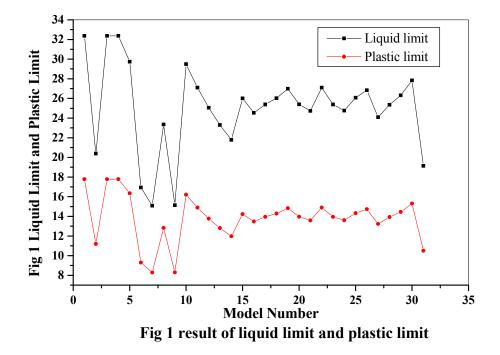
Table 2 liquid and plastic limits of 31 mixed soil models

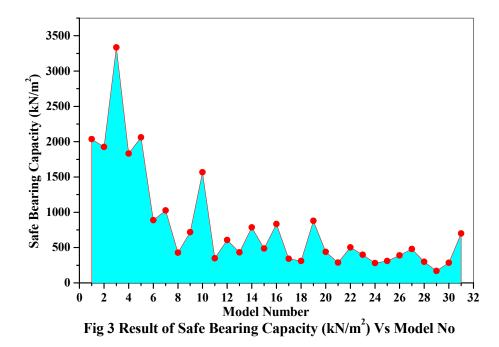
Sl.	Model	OMC	γ	Φ	С	S. B. C
No	No	(%)	(KN/m^3)	Degree	(KN/m^2)	(KN/m^2)
1	1	11.2	21.94	38	21	2036.22
2	2	10.61	21.83	39	12	1926.51
3	3	10.72	23.46	39	46	3334.44
4	4	12.15	23.82	36	28	1833.97
5	5	9.58	23.02	40	8	2060.95
6	6	22.39	20.09	32	20	888.70
7	7	18.86	20.95	32	26	1026.83
8	8	14.56	23.35	18	44	427.74
9	9	14.23	20.96	30	28	718.00
10	10	16.83	21.61	36	22	1567.43
11	11	18.27	21.56	15	47	349.69
12	12	16.76	21.07	22	49	608.36
13	13	20.21	21.83	21	33	431.67
14	14	18.68	21.179	27	38	786.91
15	15	19.34	20.96	29	8.5	487.99
16	16	16.55	20.31	31	22	834.95
17	17	21.14	21.18	20	27	341.94
18	18	20.79	21.18	20	23	311.26
19	19	16.31	20.96	33.5	12	879.86
20	20	20.88	20.96	24	23	439.56
21	21	23.00	21.5	23	10	287.22
22	22	20.06	22.05	23	32	503.18
23	23	20.11	21.07	23	22	398.52
24	24	20.75	20.41	19	22	280.01
25	25	22.69	20.748	22	16	310.33
26	26	18.87	21.72	21	28	389.32
27	27	20.31	21.94	24	26	479.81
28	28	19.51	21.72	17.5	28	298.58
29	29	20.52	22.59	17	9	170.00
30	30	18.99	22.47	18	24	286.20
31	31	14.56	21.61	28	26	700.05

Table 3 Experiments Results [19]

Table 4 Minerals of Soil Sample Experiment [20]

Sl. No	Soil Name	Minerals in the soil sample
1	Red soil	quartz, illite, muscovite, saponite, sauconite and
		carbonate- fluorapatite
2	Black soil	quartz, pyrophyllite, carbonate- fluorapatite and
		orthochamosite
3	Yellow soil	quartz, brucite, clinochlore and sandoite
4	Light brown soil	quartz and carbonate
5	Dark brown soil	nacrite, odinite, amesite, chamosite and biotite
6	Green soil	quartz, cancrisilite, chamosite, orthochamosite and
		brucite








Fig.2. SEM photos of six soil samples [20]

4. Conclusion

The results of XRD and SEM indicated the percentage of red plastic soil in the model played main role in the level of liquid limit and plastic limit it is due to soil mineralogy and morphology. The bearing capacity has linear correlation with liquid and plastic limits if other factors not effected to that. There is possibility in control of

soil foundation load acceptability by maintaining of soil liquid limit and plastic limit in mixed soil model under compacted condition.

References

- 1) http://asphalt.csir.co.za/tmh/A2.pdf
- 2) B. C. Punmia (1988), Soil Mechanic and Foundation, Published by A. Saurabh Co Ltd, Madras, P. 131-132
- Robert I. kond et al, Clay mineral effects on ti-ie stress-strain response of soils in direct shear, The Technological Institute, Northwestern University, Evanston, Illinois, <u>http://www.clays.org/journal/archive/volume%2011/11-1-252.pdf</u>
- Pierre Delage (2002), Experimental unsaturated soil mechanics, Proc. 3rd Int. Conf. on Unsaturated Soils, UNSAT, (3) 973-996, Juca JFT, De Campos TMP, Marino FAM, Recife, Brazil, Balkema
- Milovic, D. (1977) "Bearing capacity tests on reinforced sand", Proc. Of the 9th International conf. on Soil Mechanics and Foundation Engineering, Tokyo, Japan, 1, 651-654.
- 6) Bassett R.H., and N.C. Last (1978) "Reinforcing earth below footing and embankments." Symposium on Earth Reinforcement. ASCE, Pittsburgh. 202-231.
- Verma B.P., and A.N.R. Char (1986) "Bearing capacity tests on reinforced sand subgrades," Journal of Geotechnical Engineering, 112(7), 701-706.
- 8) Dawson A. and R. Lee (1988) "Full scale foundation trials on grid reinforced clay," Geosynthetics for Soil Improvement. 127-147.
- Abdel-baki S., G.P. Raymond, and P. Johnson (1993) "Improvement of the Bearing Capacity of Footing by a Single Layer of Reinforcement," Proceedings, Vol. 2, Geosynthetics 93 Conference, Vancouver, Canada. PP. 407-416.
- Das B.M. (1988) "Shallow foundation on sand underlain by soft clay with geotextile interface, "Geosynthetics for Soil Improvement. 112-126.
- 11) Milligan G.W.E., and J.P. Love (1984) "Mixed soil testing of geogrids under and aggregate layer in soft ground/" Proceedings, Symposium on polymer Grid Reinforcement in Civil Engineering, ICI, London, England, 4.2.1-4.2.11.
- Ismail I., and G.P. Raymond (1995) "Geosynthetic reinforcement of granular layered soils." Proceedings, 1, Geosynthetics .95, 317-330.
- Sawwaf M.E., and A. Nazer (2005) "Behavior of circular footing resting on confined granular soil" Journal of Geotechnical and Geoenvironmental Engineering, 131(3), 359-366.
- 14) Meyerhof G.G. (1953) "The bearing capacity of foundations under eccentric-inclined loads", 3rd ICSMFE, Zurich, Vol.1, 1-19.
- 15) Meyerhof G.G. (1963) "Some recent research on the bearing capacity of foundations." Canadian Geotechnical Journal, 1 (1), 16-26.

- Meyerhof G.G. (1965) "Shallow foundations", J. of SMFD, ASCE, Vol. 91, SM2, 21-31
- 17) Prakash S. and S. Saran (1971) "Bearing capacity of eccentrically loaded footings", J of SMFE div, ASCE, No. SM1, 95-118
- Prakash, S. and S. Saran (1977) "Settlement and tilt on eccentrically loaded footings", J. of structural engineering, Roorkee, Vol.4, No.4, 176-186
- 19) Abdoullah Namdar et al(2009), Frattura ed Integrità Strutturale, (7) 73-79; DOI: 10.3221/IGF-ESIS.07.06
- 20) Abdoullah Namdar, Identification of Mixed Soil Characteristics by Application of Laboratory Test, EJGE, Vol. 14, Bund. B, (2009)

NOMENCLATURE

Φ [°]	= Friction Angle
C [kN/m2]	= Soil Cohesivity
OMC %	= Optimum Moisture Content %
SBC [kN/m2]	= Safe Bearing Capacity
γ [kN/m3]	= Unit Weight
$q_f [kN/m_2]$	= Ultimate Bearing Capacity
qnf [kN/m2]	= Net Ultimate Bearing Capacity
$q_s [kN/m_2]$	= Safe Bearing capacity
Nc	= General Bearing Capacity Factor
$\mathbf{N}_{\mathbf{q}}$	= General Bearing Capacity Factor
Νγ	= General Bearing Capacity Factor
B [m]	= Foundation Width
D [m]	= Foundation Depth
F	= Safety Factor = 3
Ll	=Liquid limit (%)
Pl	=Plastic limit (%)